#### Issued Feb. 2016 • Index No. CFC/1.0

# **Centerfire™ Consumable Series**

MIG (GMAW) Welding Consumables



# Quick Specs

# **Applications**Shiphuilding

Shipbuilding Trailer Fabrication Heavy Equipment Manufacturing

### **System Components**

Contact Tips Nozzles Diffusers / Tip Holders Insulators

### **Compatible With**

BTB Series MIG Guns NEW! Clean Air Series Dura-Flux™ Fixed Liner Series FILTAIR™ Fume Extraction Series Legacy Q-Gun™ and S-Gun™ Series

#### **Wire Sizes**

0.023" to 1/8" (0.06 to 3.2 mm)

### Centerfire™ Series Consumables

are easy-to-use and high performing.

Developed with the user's cost consideration in mind, Centerfire Series Consumables provide better arc starts, less spatter and more consistent welds, while lasting up to three times longer than most brands.

**Threaded nozzle** keeps contact tip centered — for better weld placement and less spatter. Holds tips fixed at 1/4" or 1/8" recess, flush, or 1/8" stick out.

**Composite insulator** extends life and withstands heat abuse.

**Centerfire Nozzles** have a built-in spatter shield that smooths and concentrates gas glow for less weld oxidation and contamination.

**Centerfire Contact Tips** have a tapered base to improve conductivity.

**Diffuser mates securely** with contact tip for better conductivity.





No tools needed to change nozzles and contact tips



Better arc starts, less spatter, more consistent welds

# **Centerfire HD Consumables**

are designed for shipbuilding, trailer fabrication and other heavy manufacturing operations. These heavy-duty nozzles feature an easily removable and replaceable nozzle cone (the most frequently damaged part of the nozzle), thicker walls and a new, high temperature insulator.

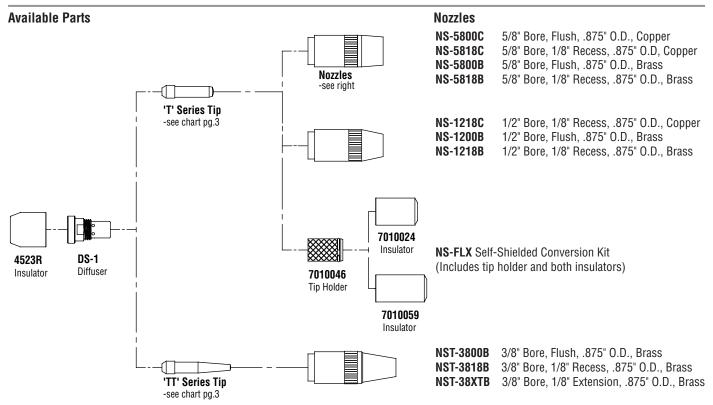




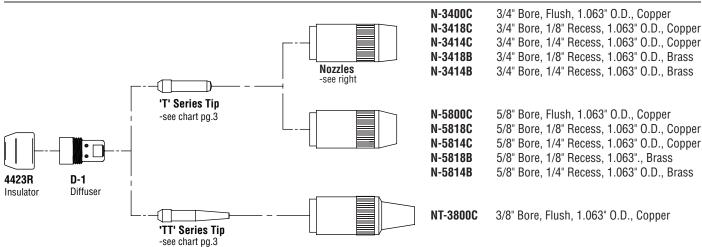
#### Bernard

# **Centerfire Series**

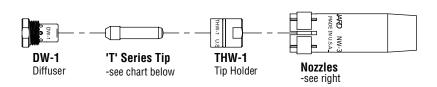
#### Small Centerfire™ Gas Diffusers and Nozzles



## Large Centerfire™ Gas Diffusers and Nozzles



Diffusers, nozzles and contact tips are available in packages of 10 and insulators are available in packages of 5

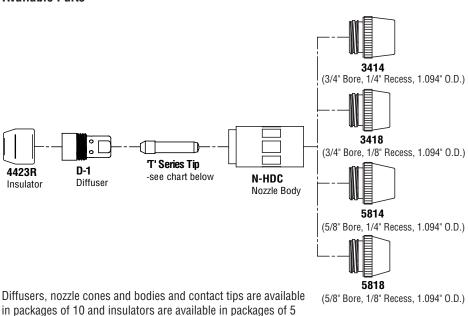


#### **Nozzles**

NW-3418C 3/4" Bore, 1/8" Recess, 1.000" O.D., Copper 3/4" Bore, 1/4" Recess, 1.000" O.D., Copper NW-3414C

#### Centerfire™ HD Gas Diffusers and Nozzles

#### **Available Parts**



#### **Details**

- Couple the Centerfire HD Nozzle Body (N-HDC) with a Centerfire HD Nozzle Cone to form a complete Centerfire HD Nozzle.
- One nozzle body and one nozzle cone required, order separately.
- Use Centerfire HD Nozzles with standard Centerfire 4423R Insulator Caps, D-1 Gas Diffusers and 'T' Series Contact Tips.

#### Centerfire HD Consumbale Series Installation

- Install insulator over neck.
- 2. Trim liner as per the directions below.
- Torque diffuser onto neck to approx. 12ft-lbs.
- 4. Insert contact tip into diffuser.
- 5. Thread nozzle body onto diffuser / contact tip and tighten firmly by hand.
- Thread nozzle cone onto nozzle body and tighten firmly by hand.

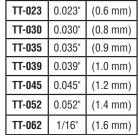
### **Centerfire Contact Tips**

'T' Series Contact Tips (0.350" O.D.)

T-023	0.023"	(0.6 mm)
T-030	0.030"	(0.8 mm)
T-035	0.035"	(0.9 mm)
T-039	0.039"	(1.0 mm)
T-045	0.045"	(1.2 mm)
T-052	0.052"	(1.4 mm)
T-062	1/16"	(1.6 mm)
T-072	0.072"	(1.8 mm)
T-078	5/64"	(2.0 mm)
T-094	3/32"	(2.4 mm)
T-109	7/64"	(2.8 mm)
T-125	1/8"	(3.2 mm)









#### Standard Installation

- Install insulator over neck.
- Trim liner as per the directions below.
- Torque diffuser onto neck to approx. 12ft-lbs.
- Insert contact tip into diffuser. 4.
- Thread nozzle onto diffuser / contact tip and tighten firmly by hand.

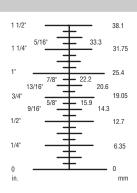
Available in packages of 10 contacts tips.

'TT' Series Contact Tips (0.350" O.D.)

# **Liner Trim Guidelines**

To know the optimal length to trim your liner simply find your diffuser part number from the list below and trim to the corresponding length.

D-1 9/16" (14.3 mm) D-1T 13/16" (20.6 mm) DS-1 13/16" (20.6 mm) 9/16" (14.3 mm) D-1T-5 DW-1 1/4" (6.4 mm) DS-1T 5/8" (15.9 mm)



# **Centerfire™ Conversion Series**

Simplify parts management and improve performance by converting all of your MIG guns to Centerfire Contact Tips, Nozzles and Diffusers. Find your MIG gun make and model on the left, then follow the chart to the right for parts needed to upgrade.

#### **Conversion Installation**

- 1. Install conversion adapter (if required).
- 2. Install insulator cap over conversion adapter.
- B. Proceed with Standard or Centerfire HD Series installation.

Bernard™ Q-Gun™, EZ Feed II, H, F Small Not Required 4323R DS-1  Large Not Required 10012 D-1  Binzel® ALPHA 2, ALPHA 2 Automatic Small Not Required 4323R DS-1B2  Large N/A N/A N/A		
Binzel® ALPHA 2, ALPHA 2 Automatic Small Not Required 4323R DS-1B2		
, , , , , , , , , , , , , , , , , , , ,		
Large N/A N/A N/A		
ALPHA 3, ALPHA 3 Automatic Small Not Required 4323R DS-1B3		
Large Not Required 4323R D-1B3		
ALPHA 4, ALPHA 4 Automatic Small N/A N/A N/A		Select from nozzles on pages 2-3 Note: use small nozzles with small diffusers and large nozzles with large diffusers
Large Not Required 4323R D-1B4		
Lincoln®         100L         Small         1380020         4323R         DS-1		
Large N/A N/A N/A		
Magnum 250         Small         1380005         4323R         DS-1		
Large 1380005 10012 D-1		
Magnum 300, Magnum 400 Small Not Required 4323R DS-1T		
Large Not Required 4423R D-1T		
Magnum 500 Small 1380017 4323R DS-1		
Large 1380017 10012 D-1		
Magnum Pro 300 Small N/A N/A N/A	7	
Large Not Required 4323R D-1LP3		
Miller® XR Edge Small 1380018 4323R DS-1	Select from tips on page 3	
Large 1380018 10012 D-1		
XR30A, XR-W, Roughneck, Python Small Not Required 4323R DS-1		
Large Not Required 10012 D-1		
Aluma-Pro™ Small Not Required 4323R DS-1AP		
Large Not Required 10012 D-1AP		
OXO™ APX Small Not Required 4323R DS-1		
Large Not Required 10012 D-1		
Tregaskiss™ Former TOUGH GUN™ Semi-Automatic Small Not Required 4323R DS-1T		
Series or the former Bernard T-Gun™ Large Not Required 4423R D-1T		
Tweco®         160 Mini Mig         Small         1380020         4323R         DS-1		
Large 1380020 10012 D-1		
No. 1 Small 1380019 4323R DS-1		
Large 1380019 10012 D-1		
No. 2 Small 1380005 4323R DS-1		
Large 1380005 10012 D-1		
No. 3, No. 4, Tuff-n-Lite, Supra® XT Small Not Required 4323R DS-1T		
(HD Consumables) Large Not Required 4423R D-1T		
Spraymaster® 450 Small Not Required 4323R (2 Required) DS-1T		
Large Not Required 4423R D-1T		
No. 5 Small N/A N/A N/A		
Large Not Required 4423R D-1T-5		
ELC 250, ELC 350, Spraymaster® 250, Small 1380012 4323R DS-1		
Spraymaster® 350         Large         1380012         10012         D-1		
ELC 450, EL 450, EL 600, Supra® XT Small 1380017 4323R DS-1		
(EL Consumables) Large 1380017 10012 D-1		

Centerfire™ Contact Tips, Nozzles, and Diffusers are manufactured by Bernard. Bernard™, Miller®, Tregaskiss™, Centerfire™, Q-Gun™ and T-Gun™ are trademarks of Illinois Tool Works, Inc. Other brands mentioned are for reference only and are the registered trademarks of their respective companies. Illinois Tool Works, Inc. is not affiliated with these other companies.

Subject to Change – The information presented in this spec sheet is accurate to the best of our knowledge at the time of printing. Please visit BernardWelds.com for the most up-to-date information.

### **Distributed By:**

